
The Ultimate Neon Tetra Care Guide: Everything You Need to Know

Neon tetras are one of the most popular freshwater aquarium fish, and for good reason. They're small, colorful, and relatively easy to care for. In this guide, we'll cover everything you need to know about neon tetra care, from choosing the right tank to feeding them properly.



NEON TETRA CARE GUIDE: A COMPLETE GUIDE TO NEON TETRA FOR BEGINNERS by Donald McCaig

4.6 out of 5

Language : English

File size : 316 KB

Text-to-Speech : Enabled

Screen Reader : Supported

Enhanced typesetting : Enabled

Print length : 11 pages

Lending : Enabled



Choosing the Right Tank

The first step to caring for neon tetras is choosing the right tank. Neon tetras are schooling fish, so they need a tank that's large enough for them to swim around comfortably. A good rule of thumb is to provide at least 10 gallons of water per six neon tetras.

The tank should also have a tight-fitting lid. Neon tetras are jumpers, so if the lid isn't secure, they could escape.

Water Quality

Neon tetras are sensitive to water quality, so it's important to keep the water in their tank clean and free of toxins. The ideal water temperature for neon tetras is between 72 and 78 degrees Fahrenheit. The pH should be between 5.0 and 7.0, and the hardness should be between 5 and 15 dGH.

You can test the water quality in your tank using a water test kit. If the water quality isn't ideal, you can make adjustments by adding water conditioner, adjusting the pH, or softening the water.

Filtration

A good filtration system is essential for keeping the water in your neon tetra tank clean. A filter will remove dirt, debris, and toxins from the water. It will also help to aerate the water, which is important for neon tetras.

There are many different types of filters available, so you can choose one that fits your needs and budget. A good rule of thumb is to choose a filter that turns over the entire volume of water in your tank at least three times per hour.

Lighting

Neon tetras prefer low lighting conditions. A good rule of thumb is to provide 12 hours of light per day, followed by 12 hours of darkness. You can use a timer to control the lighting in your tank.

Plants

Neon tetras appreciate having plants in their tank. Plants provide hiding places and help to improve the water quality. Java moss, Amazon sword

plants, and Anubias are all good choices for neon tetra tanks.

Feeding

Neon tetras are omnivores, so they will eat a variety of foods. A good diet

for neon tetras includes:

* Live foods, such as brine shrimp and daphnia * Frozen foods, such as

bloodworms and mysis shrimp * Flake food * Pellets

You should feed your neon tetras small amounts of food several times per

day. Avoid overfeeding, as this can lead to health problems.

Health

Neon tetras are generally healthy fish, but they are susceptible to a few

diseases. Some of the most common diseases include:

* Neon tetra disease * Ich * Fin rot

You can prevent disease by keeping the water in your tank clean and free

of toxins. You should also guarantine new fish before adding them to your

main tank.


Neon tetras are a beautiful and easy-to-care-for addition to any aquarium.

By following the tips in this guide, you can help your neon tetras thrive for

many years to come.

NEON TETRA CARE GUIDE: A COMPLETE GUIDE TO

NEON TETRA FOR BEGINNERS by Donald McCaig



File size : 316 KB

Text-to-Speech : Enabled


Screen Reader : Supported

Enhanced typesetting : Enabled

Print length : 11 pages


Lending : Enabled





Lords of the White Castle: A Comprehensive Analysis of Characters and Their Relationships

In the realm of literature, few novels have captured the intricacies of human relationships with such depth and resonance as Lords of the White...



Churchill Livingstone Medical Dictionary: An In- Depth Exploration for Healthcare Professionals

In the ever-evolving field of healthcare, precise and up-to-date medical knowledge is paramount for effective patient care. The Churchill...