The Mandolin Picker's Guide to Bluegrass Improvisation

Bluegrass improvisation is a unique and challenging art form that can take years to master. But with the right guidance, you can learn the essential techniques and start improvising your own solos today. In this guide, we'll cover everything you need to know to get started, from choosing the right scales and chords to developing your own improvisational style.



The Mandolin Picker's Guide to Bluegrass

Improvisation by Thomas Glettler

★★★★★ 4.4 out of 5
Language : English
File size : 102675 KB
Screen Reader: Supported

Print length : 200 pages



Choosing the Right Scales and Chords

The first step to improvising is choosing the right scales and chords. In bluegrass, the most common scales are the major scale, the minor scale, and the pentatonic scale. The major scale is the most basic scale, and it's a good place to start for beginners. The minor scale is a little more complex, but it's a great choice for creating bluesy solos. The pentatonic scale is a five-note scale that's easy to play and it's a great choice for beginners.

Once you've chosen a scale, you need to choose the right chords to go with it. The most common chords in bluegrass are the major chord, the


minor chord, and the seventh chord. The major chord is the most basic chord, and it's a good place to start for beginners. The minor chord is a little more complex, but it's a great choice for creating bluesy solos. The seventh chord is a more advanced chord, but it can add a lot of depth to your solos.

Developing Your Own Improvisational Style

Once you've chosen the right scales and chords, you can start developing your own improvisational style. There are no rules when it comes to improvisation, so you can experiment with different techniques and find what works best for you. Some tips for developing your own style include:

* Start by playing simple melodies. Once you're comfortable with the basics, you can start adding more complex elements to your solos. * Use your imagination. Don't be afraid to experiment with different sounds and rhythms. * Listen to other mandolin players. One of the best ways to improve your improvisational skills is to listen to other mandolin players. * Practice regularly. The more you practice, the better you'll become at improvising.


Improvising on the mandolin can be a challenging but rewarding experience. With the right guidance, you can learn the essential techniques and start improvising your own solos today. Just remember to be patient, practice regularly, and have fun!



The Mandolin Picker's Guide to Bluegrass


Improvisation by Thomas Glettler

★★★★ 4.4 out of 5
Language : English
File size : 102675 KB
Screen Reader : Supported
Print length : 200 pages



Lords of the White Castle: A Comprehensive Analysis of Characters and Their Relationships

In the realm of literature, few novels have captured the intricacies of human relationships with such depth and resonance as Lords of the White...



Churchill Livingstone Medical Dictionary: An In- Depth Exploration for Healthcare Professionals

In the ever-evolving field of healthcare, precise and up-to-date medical knowledge is paramount for effective patient care. The Churchill...