

# Discover the Ultimate Drawing Tool: Isometric Sketchbook 5x11 Isometric Graph Paper for Precision and Creativity



Isometric Sketchbook: 8.5x11 Isometric Graph Paper

by Dennis A. Rasbach



Language : English
File size : 5785 KB
Screen Reader : Supported

Print length : 64 pages



The Isometric Sketchbook 5x11 Isometric Graph Paper is a game-changer for artists, architects, engineers, and anyone looking to create precise and visually stunning isometric drawings.

With its specialized isometric grid, this sketchbook provides a structured framework that makes it effortless to visualize and draw three-dimensional objects. Whether you're sketching architectural plans, designing products, or simply exploring your creativity, this sketchbook empowers you to capture your ideas with accuracy and clarity.

#### Benefits of Using Isometric Sketchbook 5x11 Isometric Graph Paper

- Precision and Accuracy: The isometric grid ensures that your drawings are proportionate and accurate, eliminating the need for guesswork and tedious measurements.
- Space Optimization: The compact 5x11 size makes this sketchbook an ideal companion for on-the-go sketching, workshops, and anywhere creativity strikes.
- Versatile Applications: From architectural sketches and product design to interior design and video game development, the isometric grid caters to a wide range of disciplines.

- Premium Quality: The high-quality paper is designed to withstand erasing and repeated sketching, ensuring your drawings remain pristine.
- Foldable Cover: The flexible cover doubles as a drawing surface,
   allowing you to sketch comfortably in different environments.

#### **Isometric Drawing Techniques**

Mastering isometric drawing is a valuable skill that opens up endless creative possibilities. Here are some tips to help you get started:


- Understand Isometric Projection: Isometric projection is a technique for representing three-dimensional objects on a two-dimensional surface. By defining the vanishing points and maintaining consistent angles, you can create the illusion of depth.
- Utilize the Grid: The isometric grid provides a guide for drawing accurate lines and angles. Focus on the intersections of the grid to determine the proportions and placement of objects.
- Start with Simple Shapes: Begin by practicing with basic shapes like cubes, cylinders, and spheres. Once you have mastered these, you can gradually tackle more complex forms.
- Add Details and Shading: To bring depth and realism to your drawings, use varying line weights and shading techniques.
   Experiment with different angles of light to emphasize certain features.
- Practice Regularly: As with any skill, practice is key to improving your isometric drawing abilities. Set aside dedicated time to sketch and experiment, and you'll see significant progress over time.

#### **Order Your Isometric Sketchbook Today**

Unlock your creative potential and elevate your drawings to a new level with the Isometric Sketchbook 5x11 Isometric Graph Paper. Order yours today and experience the precision and ease of isometric sketching.

Whether you're a seasoned artist or just starting your artistic journey, this sketchbook is an indispensable tool that will empower you to create stunning and accurate isometric drawings.

Order now and unleash the artist within you!




#### Isometric Sketchbook: 8.5x11 Isometric Graph Paper

by Dennis A. Rasbach


★★★★★ 4.4 out of 5
Language : English
File size : 5785 KB
Screen Reader: Supported
Print length : 64 pages





### Lords of the White Castle: A Comprehensive Analysis of Characters and Their Relationships

In the realm of literature, few novels have captured the intricacies of human relationships with such depth and resonance as Lords of the White...



## **Churchill Livingstone Medical Dictionary: An In- Depth Exploration for Healthcare Professionals**

In the ever-evolving field of healthcare, precise and up-to-date medical knowledge is paramount for effective patient care. The Churchill...