Classical Themes for Fingerstyle Ukulele: A Comprehensive Guide to Timeless Masterpieces

Welcome to the enchanting realm of classical music, where melodies soar and harmonies intertwine. In this comprehensive guide, we will explore the art of arranging and performing classical themes on the ukulele using the captivating techniques of fingerstyle. Whether you are a seasoned ukulele player seeking to expand your repertoire or a novice eager to venture into the world of classical music, this journey will guide you through the essentials of classical ukulele, providing you with the tools and inspiration to create your own musical masterpieces.



Classical Themes for Fingerstyle Ukulele: 15 Solo Arrangements in Standard Notation & Tab by Hal Leonard

★★★★★ 4.4 out of 5
Language : English
File size : 13672 KB
Text-to-Speech : Enabled
Screen Reader : Supported
Enhanced typesetting : Enabled
Word Wise : Enabled
Print length : 45 pages



Understanding Fingerstyle Ukulele

Fingerstyle ukulele is a captivating technique that involves using your fingers to pluck the strings of the ukulele, creating a rich and intricate

sound. Unlike strumming, which uses a pick or the thumb to play multiple strings simultaneously, fingerstyle allows for precise control over each note, enabling you to create complex melodies and beautiful harmonies.

Mastering fingerstyle ukulele requires patience, practice, and a good understanding of the instrument's layout and techniques. Start by familiarizing yourself with the different parts of the ukulele, including the neck, body, strings, and tuning pegs. Then, learn basic fingerpicking patterns and practice finger movements to develop dexterity and accuracy.

Arranging Classical Themes for Ukulele

Arranging classical themes for ukulele is an art form in itself. When adapting a piece for the instrument, it is important to consider the ukulele's tonal range and technical limitations. Here are some tips for effective arranging:

- Simplify melodies: Some classical melodies may have complex rhythms or wide vocal ranges that require simplification for the ukulele. Identify the essential notes and simplify the rhythms to create a playable version.
- Adapt harmonies: The ukulele has a limited number of strings compared to a piano or guitar, so you may need to adapt harmonies to fit the instrument's range. Choose chords that complement the melody and provide a rich harmonic foundation.
- Incorporate fingerpicking patterns: Fingerstyle techniques can add depth and movement to your arrangements. Explore different patterns and experiment with fingerpicking to create a unique and personal interpretation.

Essential Fingerpicking Techniques

Mastering a few essential fingerpicking techniques will greatly enhance your ability to play classical themes on the ukulele. Here are some fundamental techniques to practice:

- Travis picking: A classic fingerstyle technique that involves alternating between a thumb pick on the bass strings and finger picks on the treble strings, creating a rhythmic and dynamic sound.
- Roll: A technique that involves sweeping your fingers across the strings in a continuous motion, producing a smooth and flowing melody.
- Arpeggio: A technique that involves playing the notes of a chord individually, one after the other, creating a delicate and shimmering effect.

Repertoire and Resources


Now that you have a basic understanding of arranging and fingerpicking techniques, it is time to explore the vast repertoire of classical themes that can be adapted for the ukulele. Here are some popular and iconic pieces to start with:

- Pachelbel's Canon in D
- Bach's Prelude in C Major
- Beethoven's Moonlight Sonata
- Chopin's Nocturne in E-flat Major
- Tchaikovsky's Swan Lake

There are numerous online resources available to help you find ukulele arrangements of classical themes, including:

- Ukulele Tabs
- YouTube
- William Bay's Classical Ukulele


Playing classical themes on the fingerstyle ukulele is not only a rewarding musical endeavor but also a journey of discovery and creative expression. By understanding the nuances of fingerstyle techniques, arranging for the ukulele, and exploring a diverse repertoire of classical themes, you can transform your instrument into a vessel for timeless melodies and harmonies. Embrace this musical adventure and let the beauty of classical music inspire your ukulele playing to new heights.



Classical Themes for Fingerstyle Ukulele: 15 Solo Arrangements in Standard Notation & Tab by Hal Leonard


★★★★★ 4.4 out of 5
Language : English
File size : 13672 KB
Text-to-Speech : Enabled
Screen Reader : Supported
Enhanced typesetting: Enabled
Word Wise : Enabled
Print length : 45 pages





Lords of the White Castle: A Comprehensive Analysis of Characters and Their Relationships

In the realm of literature, few novels have captured the intricacies of human relationships with such depth and resonance as Lords of the White...



Churchill Livingstone Medical Dictionary: An In- Depth Exploration for Healthcare Professionals

In the ever-evolving field of healthcare, precise and up-to-date medical knowledge is paramount for effective patient care. The Churchill...